Parent workshop

Google classroom

Welcome!



Today's agenda

- How to log onto Google classroom.
- How to access your class.
- How to complete and submit work.
- Any questions or issues.

Year 3

Beatrix Potter: Example Student

At West Drayton Academy, we use Google Classroom to provide you with learning at home. Your teacher will set homework tasks, share resources, links and educational videos with you. Your teacher will also be able to give you feedback or leave your comments. To join your Google Classroom you will need to visit www.classroom.google.com and login using your login details below:

Please keep these login details in a safe place and do not share them with anyone.



NAME: Example student

(LASS: Year 3 Potter

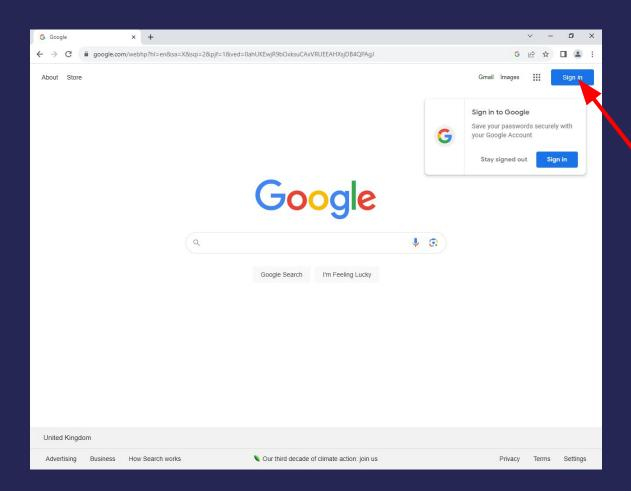
[MAII: examplestudent @wdatpfat.com

PASSWORD: wdaub79ea

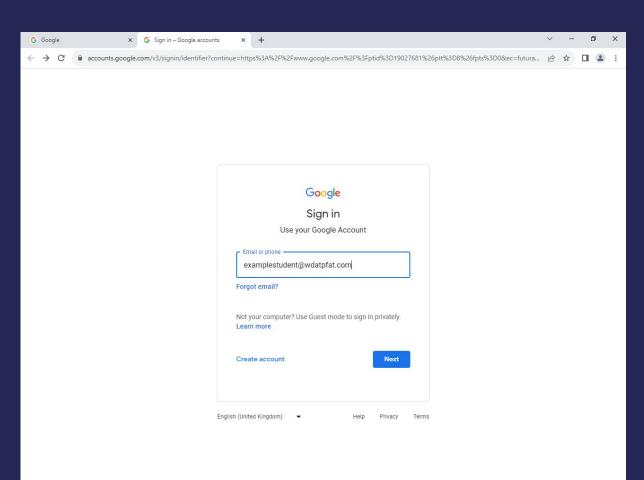
([ASS (UDE: x3fdys7

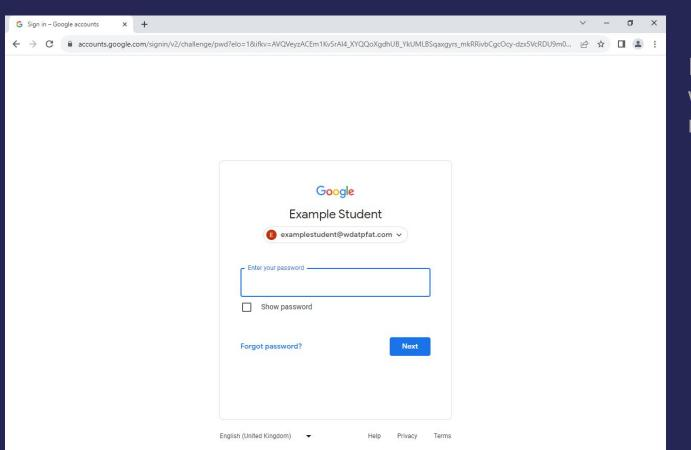
This should be stuck in your child's reading record and is where your child's google login information should be.

If they do not have this in there reading record please let the class teacher know as they have access to them.

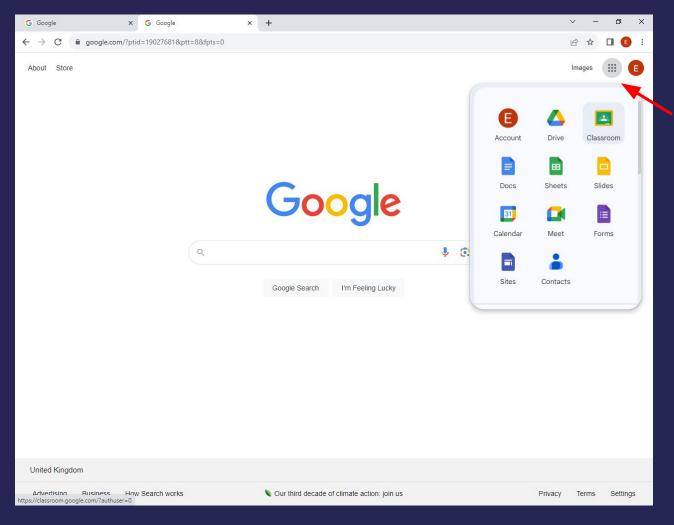


Sign in with your child's google account





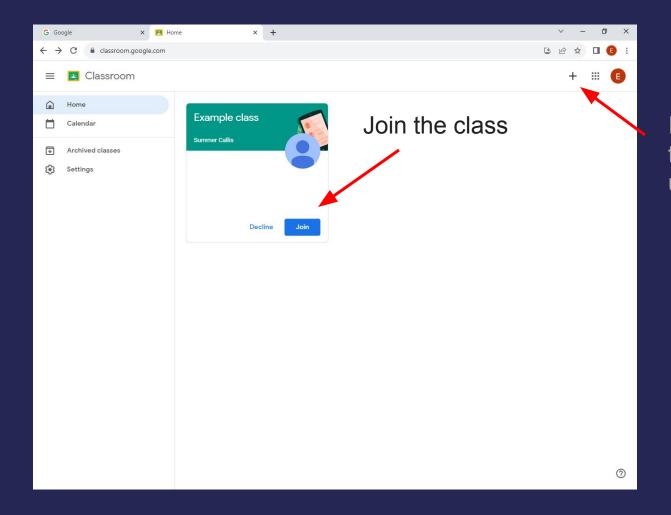
If your password isn't working I will need to reset it.



Go to the 6 spots in the top right corner.

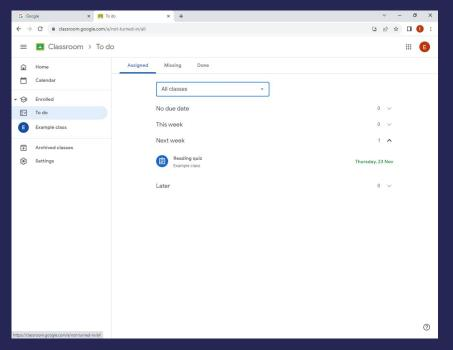
And find google classroom.

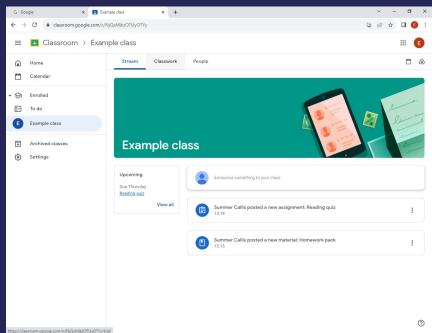
If it is not there just search 'google classroom'

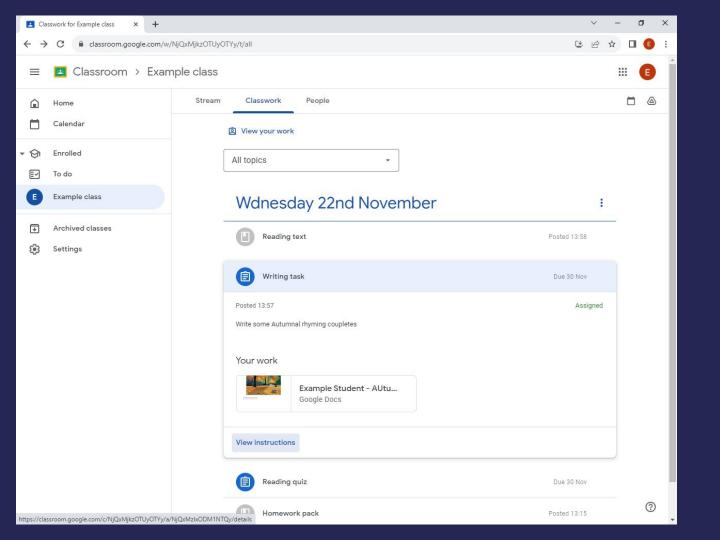


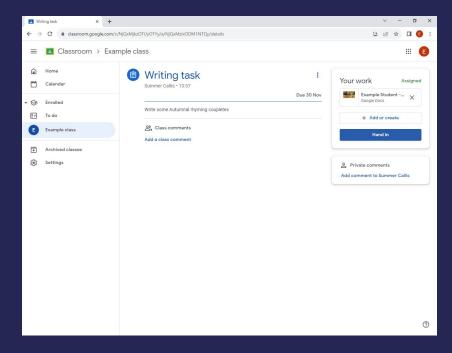
If the class is not there you can join using the class code.

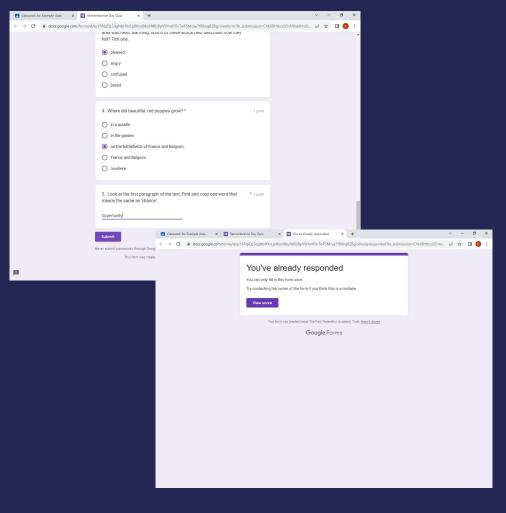
Where to find your work.



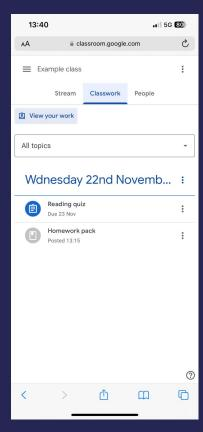


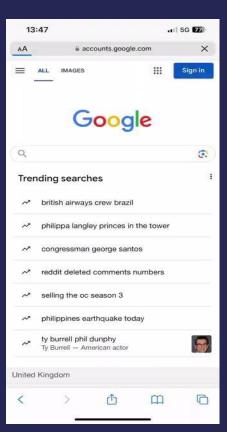


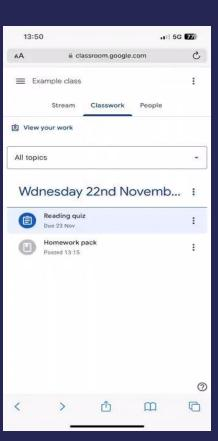




You can access on a phone!







Online safety

It is important that as we are allowing children to be online we are also keeping them safe.

There is a termly online safety newsletter with any relevant information.

On the <u>website</u> there is a whole section dedicated to online safety.

Tips for Discussing Online Safety with Kids

1 Age-Appropriate

Conversations

Adapt your talks to your child's age, using language and examples that resonate with them.

Teach the Importance of Privacy

Empower your child to protect their personal information and understand the risks of oversharing online.

2) Be Open and

Approachable

Create a safe and non-judgmental environment to encourage open communication about their online experiences.

Online Stranger

Danger

Explain the concept of online strangers and the importance of never meeting someone they've only met online.



Restricting Usage and Setting Time Limits

1) Establish Daily Screen Time Rules

Set clear boundaries for how much time your kids can spend on devices each day.

2 Create Tech-Free Zones

Designate specific areas, such as bedrooms or mealtime, as tech-free zones to encourage healthy habits.

3) Use Software Time Management Tools

Utilize apps and built-in features to schedule screen time and create time limits for different activities.

Are there any questions?

We will have 10 minutes for queries and problem solving.

Please email your class teacher with with any problems and they will direct the email to me.

Thank you!